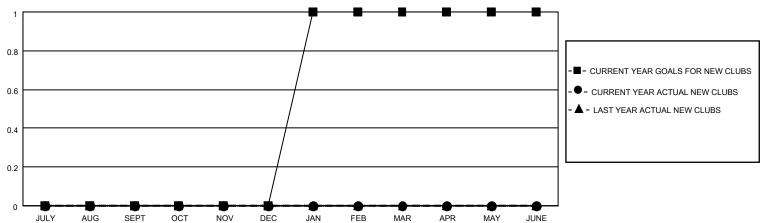
## MONTHLY MEMBERSHIP PROGRESS REPORT

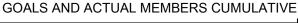
## **LOCATION SOUTH DAKOTA**

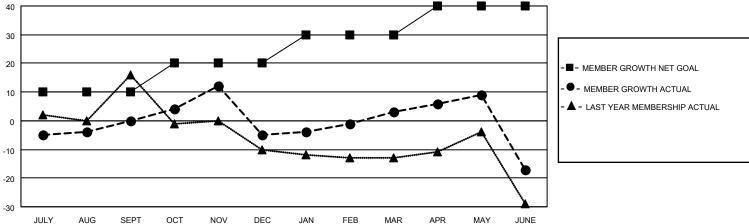
## District 5 SE

Clubs RESULTS FOR 2022-2023				Members RESULTS FOR 2022-2023			
JULY/AUG/SEPT	0	0	0	JULY/AUG/SEPT	10	15	14
OCT/NOV/DEC	0	0	0	OCT/NOV/DEC	10	18	23
JAN/FEB/MAR	1	0	0	JAN/FEB/MAR	10	21	13
APR/MAY/JUNE	0	0	0	APR/MAY/JUNE	10	18	37

## GOALS AND ACTUAL NEW CLUBS CUMULATIVE







DROPPED CLUBS: 0		28 CLUBS OF 40 ADDED 1 OR MORE NEW MEMBERS	GENDER DISTRIBUTION		
		WORE NEW WEWBERS	MALE	681 (66.96%)	
			FEMALE 336 (33.04%)		
DROPPED MEMBERS			NON BINARY	0 (0.00%)	
			PREFER NOT TO ANSWER 0 (0.00%)		
DECEASED	10			,	
CLUB CANCELLED	0	CLICK HERE FOR CUMULATIVE	TOTAL FAMILY UNIT MEMBERS	150	
OTHER	77	MEMBERSHIP DATA			
TOTAL	87		FAMILY MEMBERS PAYING HALF DUES 75		

Results as of: 6/30/2023